Thank you for joining

Lilypad Webinar #5 National and State Rankings

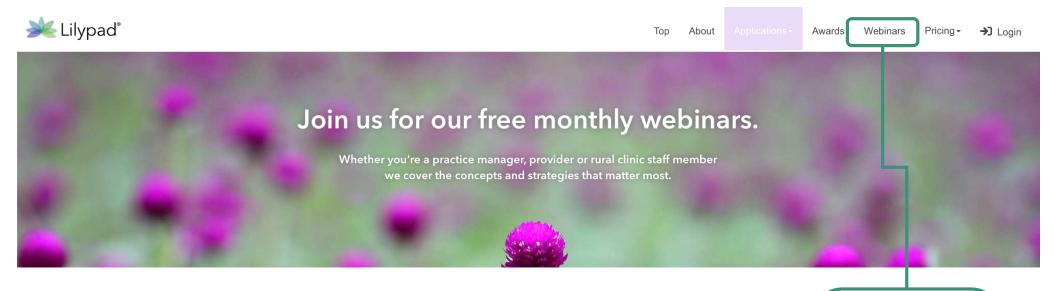
Monday February 17, 2020 3:00 EST

We will record this 30-minute webinar and post a link to the recording as well as the slides after the webinar on our website

All participants will be muted







Lilypad® Webinars Are Free to Register, View or Download

Date	Webinar Topic	Registration	Video	Slides
October 16	Provider Productivity and Compensation		Watch	Download
November 21	Clinic Designations and Strategies		Watch	Download
December 16	Practice Management Best Practices		Watch	Download
January 20	Practice Alignment - Specialty Care		Watch	Download
February 17	National and State RHC Rankings	Register		
March 23	Process and Outcomes Quality Measurement	Register		
April 20	Performance Management	Register		
May 18	Clinic Spotlight A	Register		
June 22	Optimizing Cost Reports for RHCs	Register		
July 20	Provider Contracting/Compliance	Register		
August 24	340B Drug Program	Register		
September 21	Clinic Spotlight B	Register		

What We'll Cover Today

2020 Lilypad Award Rankings Methodology Top Clinics and States



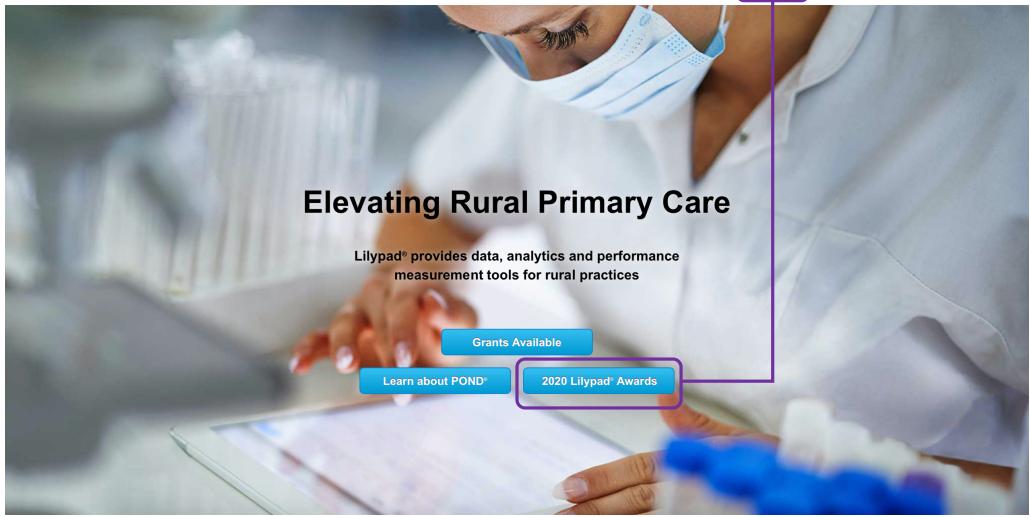


About Applications -

Awards

Webinars

Pricing → → Login





Utilizing data from the Centers for Medicare and Medicaid program to calculate rural-relevant metrics across five domains, the Lilypad Awards provide a comprehensive and objective assessment of rural health clinic performance. The Lilypad Awards evaluate both Provider-Based (hospital-owned) and Independent practices.

https://www.lilypad207.com/awards



Methodology



Methodology



2020 Lilypad* Award Methodology

Lilypad annually recognizes individual Rural Health Clinics ("RHC") and states with Lilypad Awards ("Lilies") based on their financial and operational performance to peers. The Awards program applies as set of five metrics to rate every RHC in the country and assign particular like, the aggregate Clinic rack in each state is used to assign an overall State rank. All metrics are derived from the publicly available December 20°1 W Medicare Cost Report data fisses.

Step 1. Data Management. Lilyad variebouses Matilicas Cost Reports for every RFs in the United States and analyses both Provider based (TPB RFC) and obsequented (19 RFC) and takes like. As part of the data management process, we evaluate the integrity of each Cost Report to determine if the data families by CMS are complete and accurate. Cost Report data are evaluated on seled by field basis and are included only if our integrity analysis confirms that the data are valid. Cost Reports that violate our 16 integrity relative are eliminated to prevent erroneous data from corrupting the rankings.

Note: The count of completed Cast Reports is driven by the methodology applied in Cast Report preparation, specifically, organizations have an option to report Ref., individually or to consolidate clinics when filing their Cast Report. Therefore, in most cases the count of completed Cast Reports value will be fewer than the non-duplicated count of RMCs in a State as enumerated in the Quality, Certification and Oversight Reports (ICOO) resource.

Step 2. Metrics. We calculate five metrics for every RHC and use the scores to apply national ranks:

- I. Expense: Total Clinic Allocated Cost per Patient Visit
- Utilization: Patient Visits per FTE Provider (APP and Physician)
 Staffing: Total Clinic Allocated Cost per FTE Provider (APP and Physician)
 Productivity: Achievement of CMS Minimum Productivity Standards
- Productivity: Achievement of CMS Minimum Productivity Standards
 Leverage: Distance from target for ratio of FTE APPs to FTE Physicians

Step 3. Metric Weighting. After each metric is calculated for each RMC, the clinics are ranked and then a weighted score is applied to produce a final clinic rank. Note that for some metrics, a higher absolutes score is considered better. Each of the few [5] office metrics are assigned a different weight that reflects the relative importance and relevance of each metric. For example, the Utilization metric is weighted more heavy than the Experise metric.

Step 4. Clinic Lilies. Based on the total score earned by each RHC, the Lilypad Awards program recognizes the top five RHCs and top five PB-RHCs in each of five <u>geographic regions</u>. These SO clinics earn "Lilies" and are considered the top performing RHCs in the United States for CY 2020.

Step 5. State Lilies. Based on the aggregate value of the weighted total score earned by RHCs in each state, the Lilypad Awards program recognizes the top five states. These five states earn "Lilies" and are considered the top performing states in the United States for CY 2020.

2 Apply data integrity checks (20 of them!)

Download electronic cost reports

3 Eliminate bad data and trim outliers

Calculate metrics for every eligible clinic

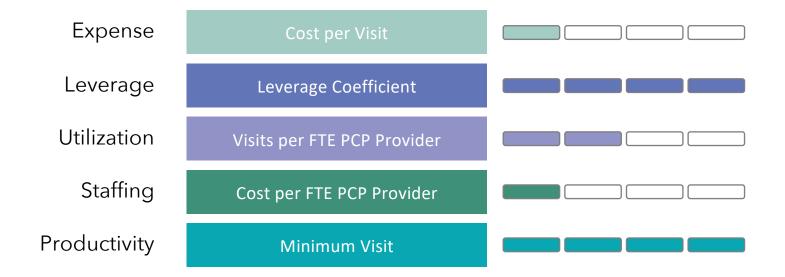
5 Apply weights across five metrics

6 Rank all eligible clinics and states

https://www.lilypad207.com/awards

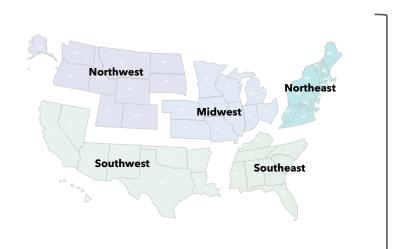


2020 Lilypad® Award Metrics





2020 Lilypad Clinic Awards



Based on each individual clinic's ranking, the top five Provider-Based RHCs and the top five Independent RHCs earn "Lilies"

Top 5 Provider-Based RHCs in 5 Regions
Top 5 Independent RHCs in 5 Regions

50 2020 Clinic Lilies

For a full list of 2020 Lilypad Award RHC Lily winners, visit:

https://www.lilypad207.com/awards



Get Your Clinic's Rank



https://www.lilypad207.com



2020 Lilypad Award Top RHC States

To name the **Top RHC States**, we calculate the five (5) Lilypad Awards metrics used for the Clinic Awards for all eligible clinics in a state as an aggregate and then sort/rank the 40 eligible states by relative performance





About POND®

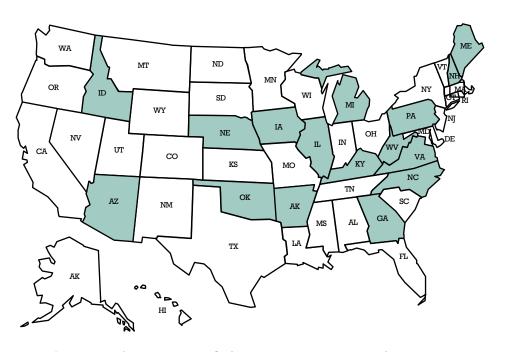


Practice Operations National Database®



Developed by Lilypad, POND® is the only analytics and benchmarking system dedicated specifically to rural primary care practices


Our Current States



If you are located in one of these states you have access to the POND program right now



How Does It Work?



To gain access to these reports and tools the required data must be entered into the POND web application



2020-2021 SHIP Grant



SHIP Grant



SHIP allowable investments include activities to assist small rural hospitals with their quality improvement efforts and with their adaptation to changing payment systems through investments in hardware, software and related trainings. This includes aiding with value and quality improvement.

Value-Based Purchasing (VBP) Investment Activity

D. Provider-Based Clinic Quality Measures Education

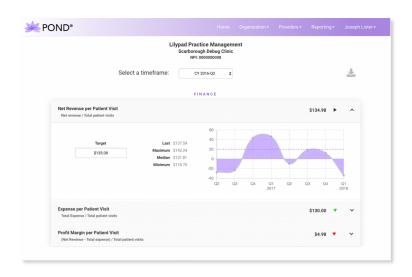
Any activity that supports educational training for provider-based clinic quality improvement reporting and scores

\$12,000

Annual per Hospital funding



Lilypad's SHIP Grant Offering



POND® Professional + Rural Health Clinic Educational Resources



Lilypad's SHIP Grant Offering

Lilypad's new POND Professional web application enables RHCs to collect, report and benchmark rural relevant financial, operational and quality metrics every quarter. The tool helps clinical teams set targets, build dashboards and share information among all your clinic staff and providers. The new Practice Management web application integrates diagnostic and educational resources to ensure your clinic optimizes:

- 2 Productivity Standards
- 3 Optimal Hospital Linkage
- 4 340B Optimization
- 5 Specialty Care Integration

- 6 Patient Panel Development
- 7 HCC Education and Monitoring
- 8 CCM, TCM and BHI Implementation
- 9 Fair Market Valuation Basis
- 10 Quality Measurement/Benchmarks



Join Us Next Month

Process and Outcomes Quality Measurement

Monday, March 23rd at 3:00 EST



Thanks for Joining

Gregory Wolf

gwolf@lilypad207.com

(207) 232-3733

